USF EDUCATION ABROAD

2021-2022 ANNUAL SNAPSHOT



INTERESTING FACTS*

28%



25% Judy Genshaft Honors College Students



\$204k Education Abroad Scholarships Awarded

*Credit, Unduplicated

UNIVERSITY of SOUTH FLORIDA

PARTICIPATION

4,173

All Students, Faculty, and Associated Travelers (Duplicated)

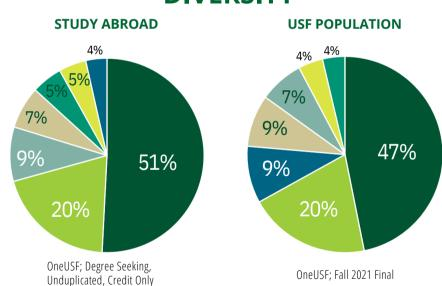
4,053

All Students served by Education Abroad (Including SOR and Incoming Exchange) (Duplicated)

1,054

All OneUSF Students Credit Earning (Unduplicated)

DIVERSITY



*Populations under 1% include American Indian or Alaskan Native, and Native Hawaiian or other Pacific Islander. Percentages are

White / Non-Hispanic Hispanic / Latino / Spanish-Origin **International Student** Black / Non-Hispanic / African-American Asian

Undeclared Multi-Racial

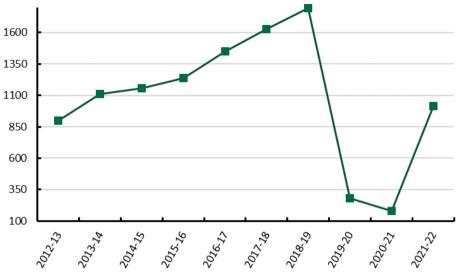
usf.edu/world/education-abroad

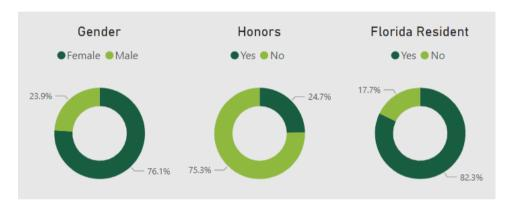
@usfedabroad

USF EDUCATION ABROAD 10-YEAR TREND

UNIVERSITY of SOUTH FLORIDA

OneUSF, OpenDoors Eligible





Study Abroad

Percentage of

Total Study

TOP 10

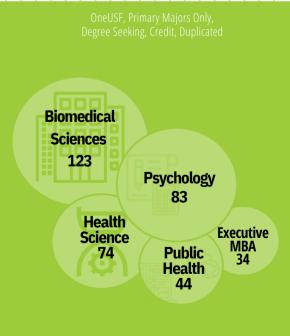
OneUSF, Degree Seeking, Duplicated

- 1. Italy
- 2. United Kingdom
- 3. France
- 4. Spain
- 5. Germany
- 6. Dominican Republic
- 7. Costa Rica
- 8. Bahamas
- 9. South Africa
- 10. Switzerland

STUDY ABROAD

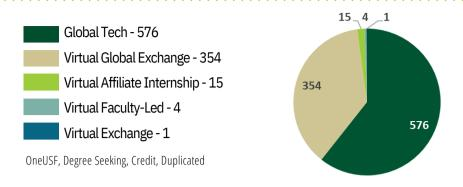
PARTICIPATION	Enrollment (Study Abroad)	College Population	Abroad Participation
Acad. Support & Achievement	1908 <i>(0)</i>	0.0%	0.0%
Arts and Sciences	17424 <i>(494)</i>	2.8%	46.9%
Behavioral and Community Sci	3137 <i>(79)</i>	2.5%	7.5%
MUMA College of Business	7598 <i>(204)</i>	2.7%	19.4%
Education	2208 <i>(17)</i>	0.8%	1.6%
Engineering	6220 <i>(63)</i>	1.0%	6.0%
Patel College of Global Sustainability	145 <i>(6)</i>	4.1%	0.6%
Marine Science	88 <i>(8)</i>	9.1%	0.8%
The Arts	1464 <i>(44)</i>	3.0%	4.2%
Graduate Studies	164 <i>(0)</i>	0.0%	0.0%
Undergraduate Studies	778 <i>(3)</i>	0.4%	0.3%
Morsani College of Medicine	1692 <i>(12)</i>	0.7%	1.1%
Nursing	2047 <i>(8)</i>	0.4%	0.8%
Public Health	4501 <i>(116)</i>	2.6%	11.0%
Taneja College of Pharmacy	401 <i>(0)</i>	0.0%	0.0%

TOP 5 MAJORS

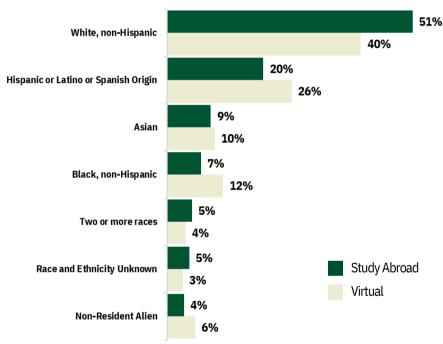


OneUSF, Degree Seeking, Credit, Unduplicated

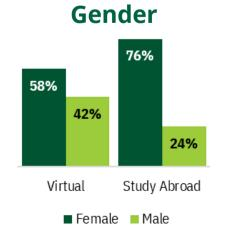
VIRTUAL PROGRAMMING



STUDY ABROAD VS. VIRTUAL Diversity

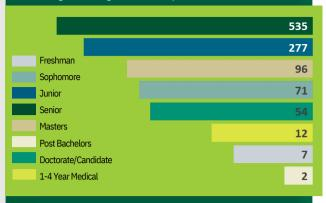


*Populations with no data include American Indian or Alaskan Native, and Native Hawaiian or other Pacific Islander.



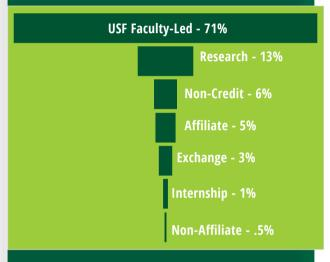
STUDENT LEVEL

OneUSF, Degree Seeking, Credit, Unduplicated



PROGRAM TYPE

OneUSF, Degree Seeking, Duplicated



INTERESTING FACTS*

34% Pell Eligible Students

135 International Students
Studied Abroad

B2% Florida Residents

34 GloBull Ambassadors

*Credit, Unduplicated

